PLATI SBC-514B .



Wall basin or Above counter basin, rectangular

The square lines of this basin create a modern architectural look. The narrow design is perfect for compact spaces.

All sides are glazed and there are blind fixing holes on each long side, designed to simplify wallmount installation.

All sides of the basin are glazed. The basin can be positioned with the tap platform on the right or left.

The overflow is located opposite the tap platform.

There are blind fixing holes on each long side for wallmount installation.

ORDER CODE ABOVE COUNTER BASIN

SBC-514B 1 taphole SBC-514B-OT no taphole

WALL BASIN

SBC-514B-W 1 taphole, includes wall kit SBC-514B-W-OT no taphole, includes wall kit

TAPHOLE 0 or 1 taphole.

WASTE Suits standard 32 mm overflow waste (not supplied)

TRAP Wall basin can be used with bottle trap, subject to local licensing

authorities.

CAPACITY 4.5 litres.

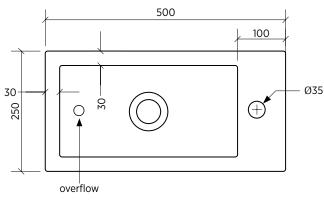
OVERFLOW Basin has overflow (located opposite tap platform).

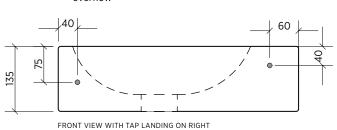
MATERIAL White vitreous china.

WALL FIXING Basic wall fixing kit supplied for wall installation. This basin has blind

fixing holes on each long side that can be punched out using a hammer and hole punch. This enables the basin to be installed with the tap

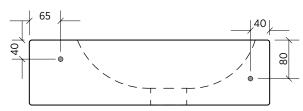
platform on either the right or left.





NOTE IF WALL MOUNTING

This basin has 'blind' fixing holes on each long side of the basin that can be punched out using a hammer and hole punch. This enables the basin to be installed with the platform on either the right or left.



FRONT VIEW WITH TAP LANDING ON LEFT





Please note

- All measurements are in millimetres.
- Dimensions are nominal and subject to normal ceramic manufacturing variations of ±5mm.
- Fixing: Use acetic cured silicone sealant. Do not use epoxy type adhesives.
- Always use the actual basin to verify cutout.
- Specifications may vary without notice as part of our continuous improvement practices.
- Clean with a damp cloth. Do not use abrasive cleaners, liquids or pastes.